MAR IVANIOS COLLEGE STUDENT FEEDBACK APRIL 2022

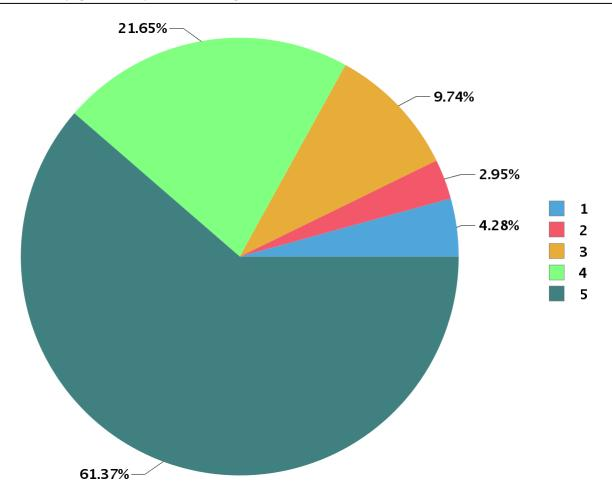
Academic Year: 2021

Semester: 6 Program Type: UG

Program : Bachelor Of Arts

QUESTIONS AND PIE DIAGRAM ANALYSIS OF FACULTY EVALUATION FEEDBACK

1 Has very good subject knowledge



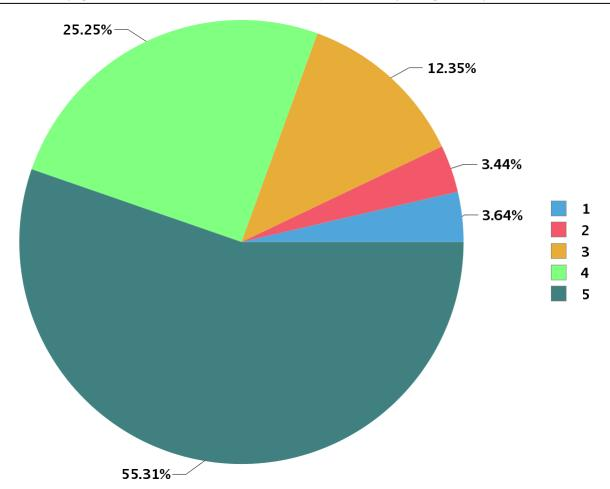
Number Rating	Description	Rating Percentage
1	Strongly disagree	4.28
2	Disagree	2.95
3	Neither agree not disagree	9.74
4	Agree	21.65
5	Strongly agree	61.37

Total number of students participated	272
---------------------------------------	-----

Program : Bachelor Of Arts

QUESTIONS AND PIE DIAGRAM ANALYSIS OF FACULTY EVALUATION FEEDBACK

2 Has very good communication skills and explains everything clearly in class



Number Rating	Description	Rating Percentage
1	Strongly disagree	3.64
2	Disagree	3.44
3	Neither agree not disagree	12.35
4	Agree	25.25
5	Strongly agree	55.31

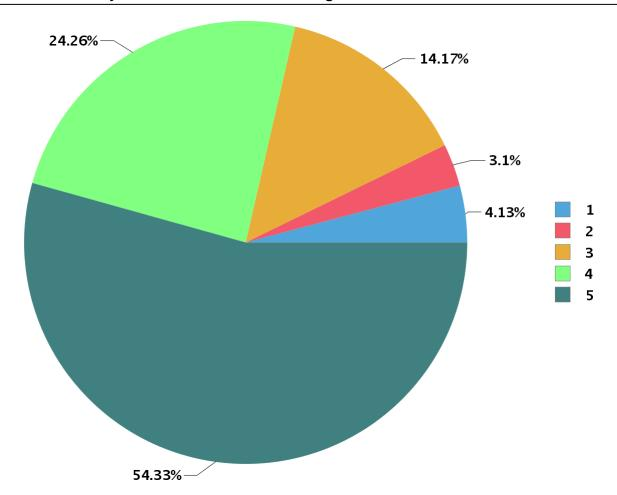
Total number of students participated :	272
---	-----

Program Type: UG

Program: Bachelor Of Arts

QUESTIONS AND PIE DIAGRAM ANALYSIS OF FACULTY EVALUATION FEEDBACK

3 Has the ability to make all classes interesting



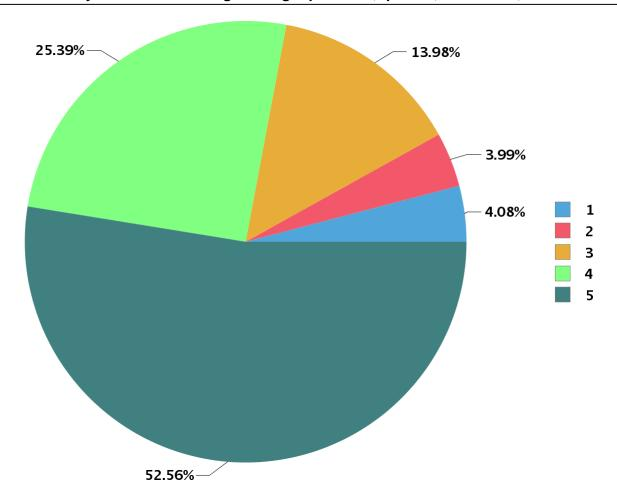
Number Rating	Description	Rating Percentage
1	Strongly disagree	4.13
2	Disagree	3.10
3	Neither agree not disagree	14.17
4	Agree	24.26
5	Strongly agree	54.33

Total number of students participated :	272
---	-----

Program: Bachelor Of Arts

QUESTIONS AND PIE DIAGRAM ANALYSIS OF FACULTY EVALUATION FEEDBACK

4 Constantly tests our knowledge through questions, quizzes, class tests, etc



Number Rating	Description	Rating Percentage
1	Strongly disagree	4.08
2	Disagree	3.99
3	Neither agree not disagree	13.98
4	Agree	25.39
5	Strongly agree	52.56

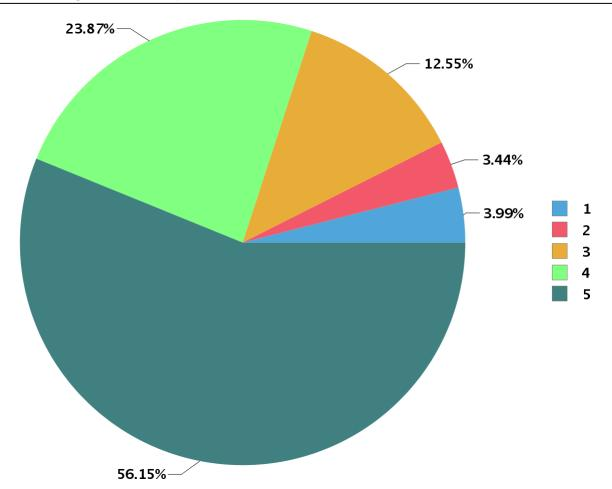
Total number of students participated :	272
---	-----

Program Type: UG

Program: Bachelor Of Arts

QUESTIONS AND PIE DIAGRAM ANALYSIS OF FACULTY EVALUATION FEEDBACK

5 Encourages us to ask questions and clear our doubts in class and outside class



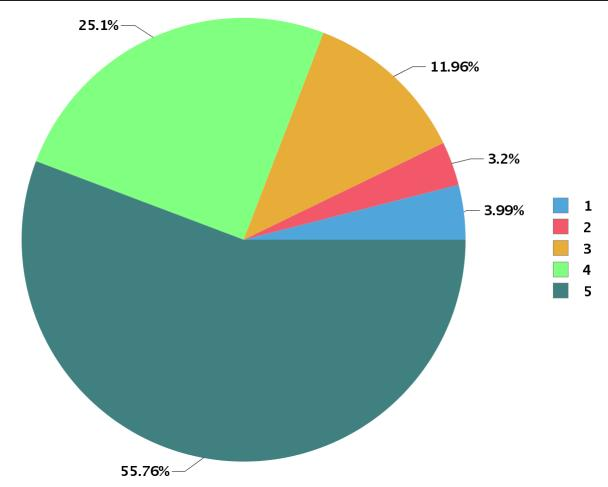
Number Rating	Description	Rating Percentage
1	Strongly disagree	3.99
2	Disagree	3.44
3	Neither agree not disagree	12.55
4	Agree	23.87
5	Strongly agree	56.15

Total number of students participated :	272
---	-----

Program : Bachelor Of Arts

QUESTIONS AND PIE DIAGRAM ANALYSIS OF FACULTY EVALUATION FEEDBACK

6 Is well prepared for every class and spends the full hour teaching us



Number Rating	Description	Rating Percentage
1	Strongly disagree	3.99
2	Disagree	3.20
3	Neither agree not disagree	11.96
4	Agree	25.10
5	Strongly agree	55.76

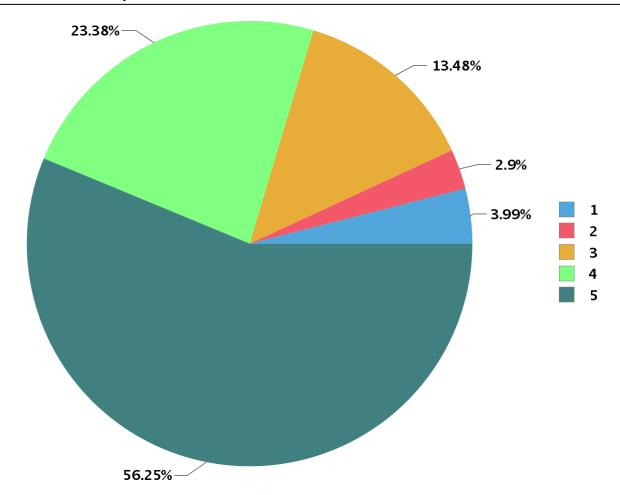
Total number of students participated :	272
---	-----

Program Type: UG

Program: Bachelor Of Arts

QUESTIONS AND PIE DIAGRAM ANALYSIS OF FACULTY EVALUATION FEEDBACK

7 Covers all the portions allotted and makes us confident to face the exams



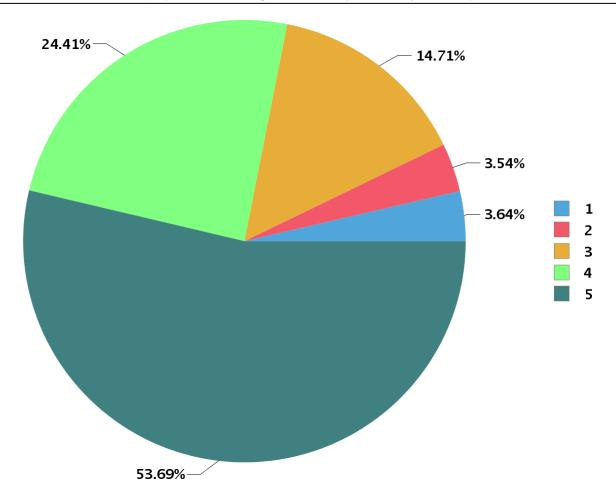
Number Rating	Description	Rating Percentage
1	Strongly disagree	3.99
2	Disagree	2.90
3	Neither agree not disagree	13.48
4	Agree	23.38
5	Strongly agree	56.25

Total number of students participated :	272
---	-----

Program: **Bachelor Of Arts**

QUESTIONS AND PIE DIAGRAM ANALYSIS OF FACULTY EVALUATION FEEDBACK

Evaluates our test papers and assignments very carefully and explains our marks to us 8



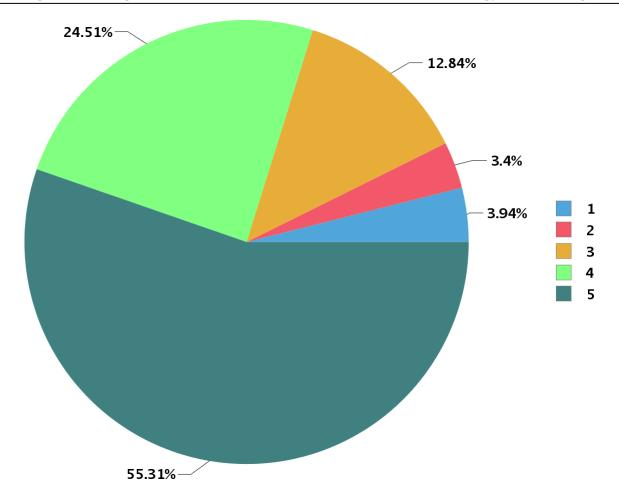
Number Rating	Description	Rating Percentage
1	Strongly disagree	3.64
2	Disagree	3.54
3	Neither agree not disagree	14.71
4	Agree	24.41
5	Strongly agree	53.69

Total number of students participated :	272
---	-----

Program : Bachelor Of Arts

QUESTIONS AND PIE DIAGRAM ANALYSIS OF FACULTY EVALUATION FEEDBACK

9 Is good at using modern information and communication technology for teaching



Number Rating	Description	Rating Percentage
1	Strongly disagree	3.94
2	Disagree	3.40
3	Neither agree not disagree	12.84
4	Agree	24.51
5	Strongly agree	55.31

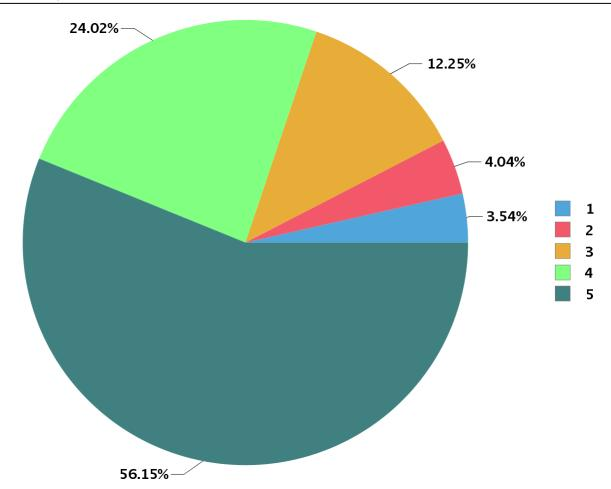
Total number of students participated :	272
---	-----

Program Type: UG

Program: Bachelor Of Arts

QUESTIONS AND PIE DIAGRAM ANALYSIS OF FACULTY EVALUATION FEEDBACK

10 Is very sincere and dedicated as a teacher.



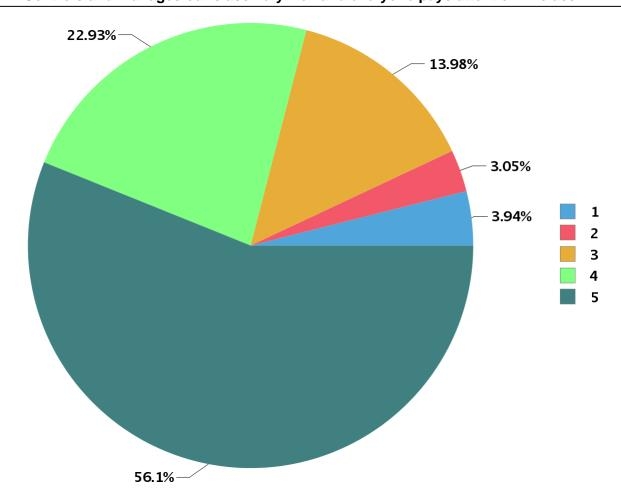
Number Rating	Description	Rating Percentage
1	Strongly disagree	3.54
2	Disagree	4.04
3	Neither agree not disagree	12.25
4	Agree	24.02
5	Strongly agree	56.15

Total number of students participated :	272
---	-----

Program Type : UG
Program : Bachelor Of Arts

QUESTIONS AND PIE DIAGRAM ANALYSIS OF FACULTY EVALUATION FEEDBACK

11 Controls and manages our class very well and everyone pays attention in class



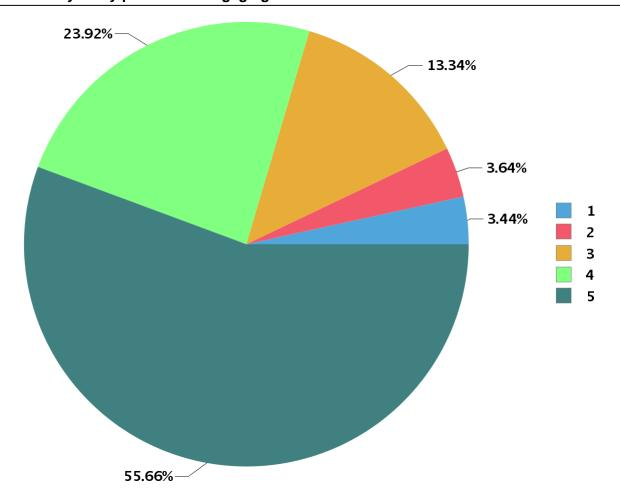
Number Rating	Description	Rating Percentage
1	Strongly disagree	3.94
2	Disagree	3.05
3	Neither agree not disagree	13.98
4	Agree	22.93
5	Strongly agree	56.10

Total number of students participated :	272
---	-----

Program : Bachelor Of Arts

QUESTIONS AND PIE DIAGRAM ANALYSIS OF FACULTY EVALUATION FEEDBACK

12 Is always very punctual in engaging the class



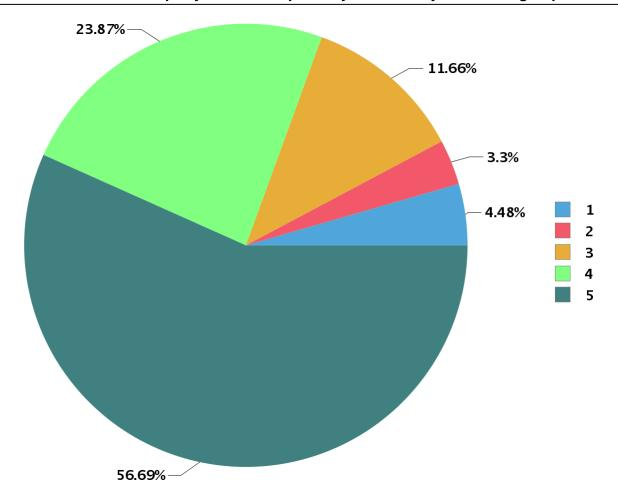
Number Rating	Description	Rating Percentage
1	Strongly disagree	3.44
2	Disagree	3.64
3	Neither agree not disagree	13.34
4	Agree	23.92
5	Strongly agree	55.66

Total number of students participated :	272
---	-----

Program: Bachelor Of Arts

QUESTIONS AND PIE DIAGRAM ANALYSIS OF FACULTY EVALUATION FEEDBACK

13 Treats all students equally and has no partiality towards any student or group.



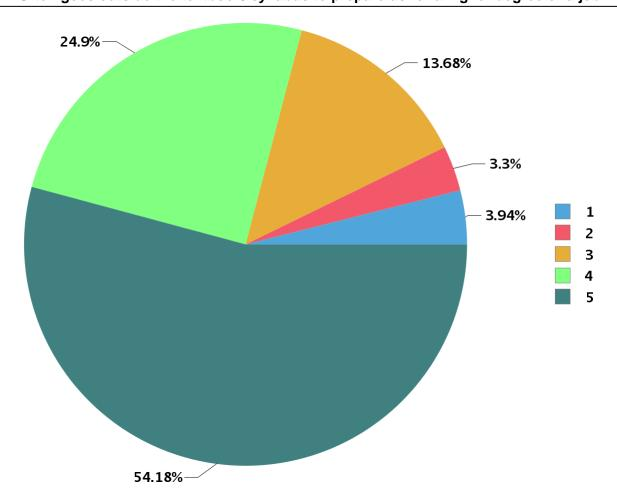
Number Rating	Description	Rating Percentage
1	Strongly disagree	4.48
2	Disagree	3.30
3	Neither agree not disagree	11.66
4	Agree	23.87
5	Strongly agree	56.69

Total number of students participated :	272
---	-----

Program : Bachelor Of Arts

QUESTIONS AND PIE DIAGRAM ANALYSIS OF FACULTY EVALUATION FEEDBACK

Often goes outside the textbook/ syllabus to prepare us for a higher degree or a job.



Number Rating	Description	Rating Percentage
1	Strongly disagree	3.94
2	Disagree	3.30
3	Neither agree not disagree	13.68
4	Agree	24.90
5	Strongly agree	54.18

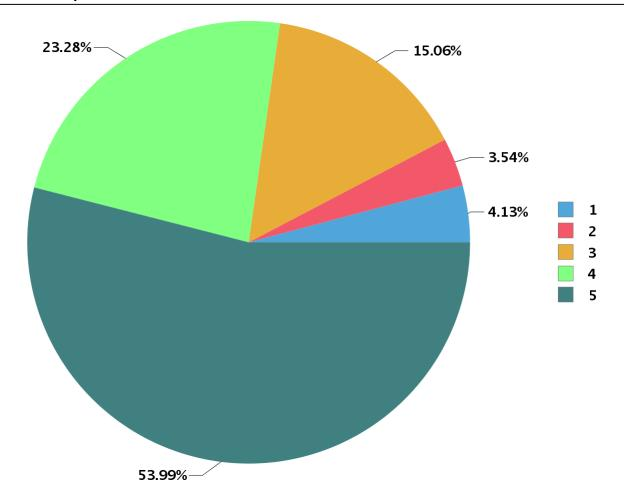
Total number of students participated :	272
---	-----

Program Type: UG

Program: Bachelor Of Arts

QUESTIONS AND PIE DIAGRAM ANALYSIS OF FACULTY EVALUATION FEEDBACK

Gives special care and attention to the weaker students in class.



Number Rating	Description	Rating Percentage
1	Strongly disagree	4.13
2	Disagree	3.54
3	Neither agree not disagree	15.06
4	Agree	23.28
5	Strongly agree	53.99

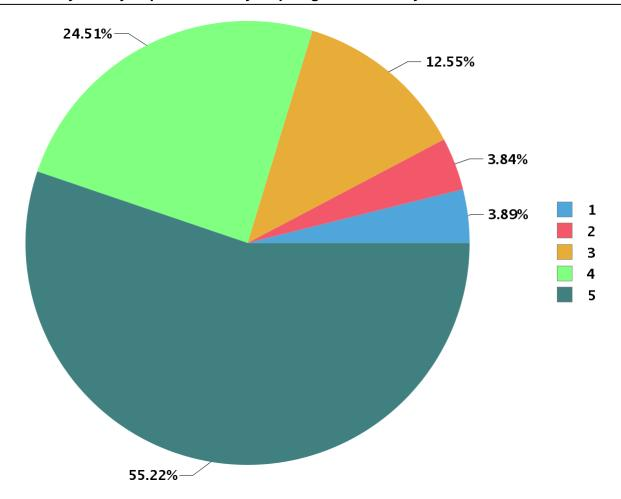
Total number of students participated :	272
---	-----

Program Type: UG

Program: Bachelor Of Arts

QUESTIONS AND PIE DIAGRAM ANALYSIS OF FACULTY EVALUATION FEEDBACK

16 Is always ready to provide us any help or guidance at any time



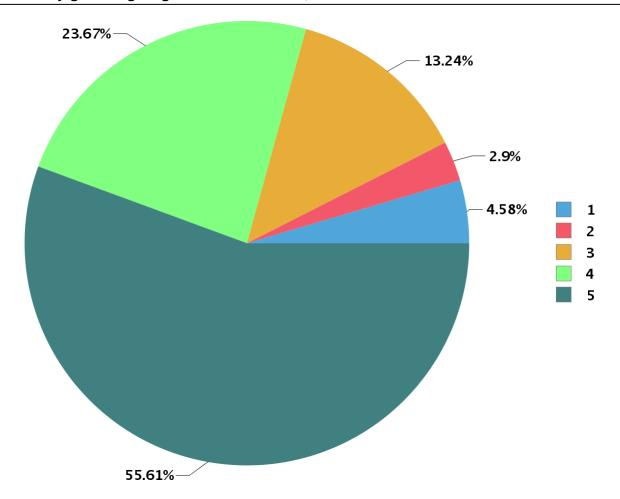
Number Rating	Description	Rating Percentage
1	Strongly disagree	3.89
2	Disagree	3.84
3	Neither agree not disagree	12.55
4	Agree	24.51
5	Strongly agree	55.22

Total number of students participated :	272
---	-----

Program: Bachelor Of Arts

QUESTIONS AND PIE DIAGRAM ANALYSIS OF FACULTY EVALUATION FEEDBACK

17 Is very good at giving us effective advice, both curriculur and extra-curricular



Number Rating	Description	Rating Percentage
1	Strongly disagree	4.58
2	Disagree	2.90
3	Neither agree not disagree	13.24
4	Agree	23.67
5	Strongly agree	55.61

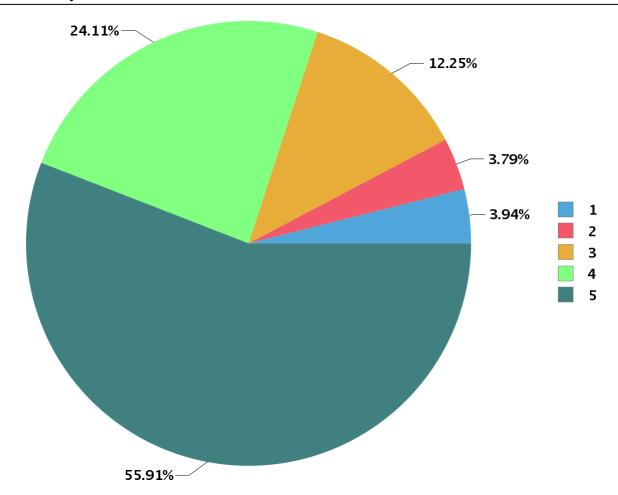
Total number of students participated :	272
---	-----

Program Type: UG

Program: Bachelor Of Arts

QUESTIONS AND PIE DIAGRAM ANALYSIS OF FACULTY EVALUATION FEEDBACK

18 Is always kind and considerate towards all students



Number Rating	Description	Rating Percentage
1	Strongly disagree	3.94
2	Disagree	3.79
3	Neither agree not disagree	12.25
4	Agree	24.11
5	Strongly agree	55.91

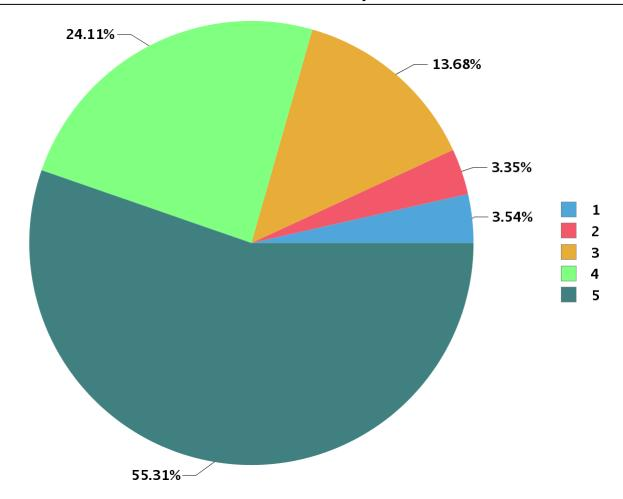
Total number of students participated :	272
---	-----

Program Type: UG

Program: Bachelor Of Arts

QUESTIONS AND PIE DIAGRAM ANALYSIS OF FACULTY EVALUATION FEEDBACK

19 Often takes additional hours if s/he has taken any leave



Number Rating	Description	Rating Percentage
1	Strongly disagree	3.54
2	Disagree	3.35
3	Neither agree not disagree	13.68
4	Agree	24.11
5	Strongly agree	55.31

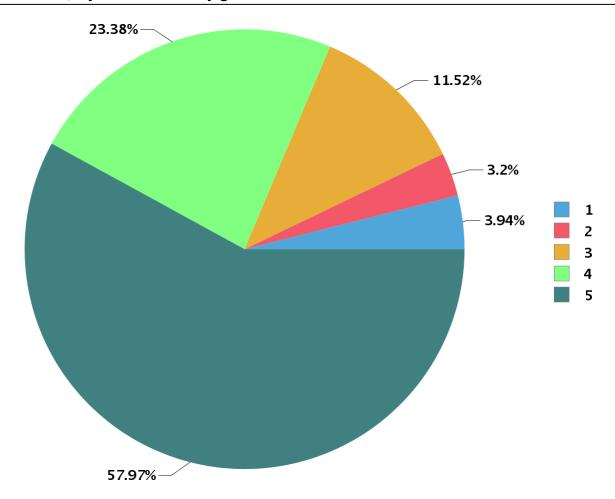
Total number of students participated :	272
---	-----

Program Type: UG

Program: Bachelor Of Arts

QUESTIONS AND PIE DIAGRAM ANALYSIS OF FACULTY EVALUATION FEEDBACK

Overall, my teacher is a very good teacher.



Number Rating	Description	Rating Percentage
1	Strongly disagree	3.94
2	Disagree	3.20
3	Neither agree not disagree	11.52
4	Agree	23.38
5	Strongly agree	57.97

Total number of students participated :	272
---	-----

MAR IVANIOS COLLEGE STUDENT FEEDBACK APRIL 2022

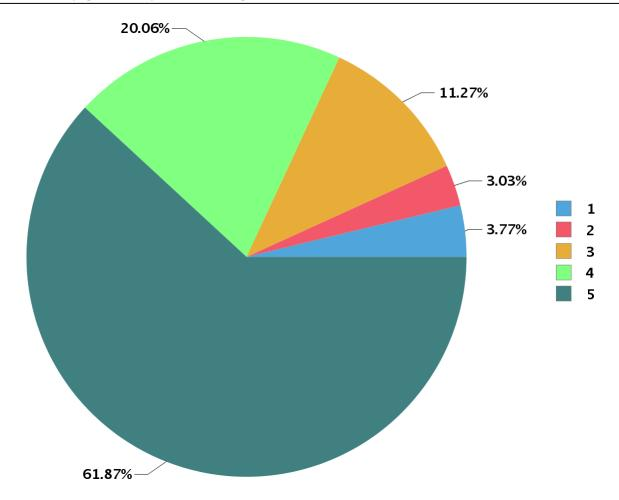
Academic Year: 2021

Semester: 6 Program Type: UG

Program : Bachelor of Science

QUESTIONS AND PIE DIAGRAM ANALYSIS OF FACULTY EVALUATION FEEDBACK

1 Has very good subject knowledge



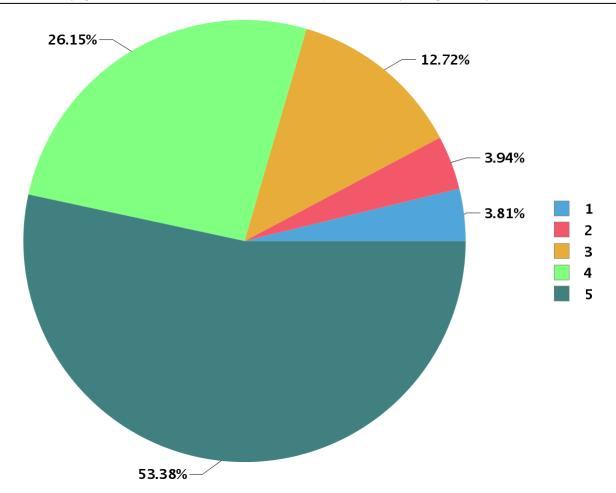
Number Rating	Description	Rating Percentage
1	Strongly disagree	3.77
2	Disagree	3.03
3	Neither agree not disagree	11.27
4	Agree	20.06
5	Strongly agree	61.87

Total number of students participated :	303
---	-----

Program: Bachelor of Science

QUESTIONS AND PIE DIAGRAM ANALYSIS OF FACULTY EVALUATION FEEDBACK

2 Has very good communication skills and explains everything clearly in class



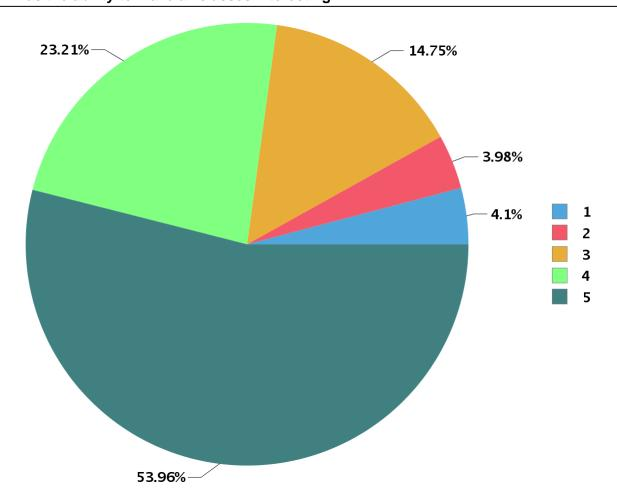
Number Rating	Description	Rating Percentage
1	Strongly disagree	3.81
2	Disagree	3.94
3	Neither agree not disagree	12.72
4	Agree	26.15
5	Strongly agree	53.38

Total number of students participated :	303
---	-----

Program : Bachelor of Science

QUESTIONS AND PIE DIAGRAM ANALYSIS OF FACULTY EVALUATION FEEDBACK

3 Has the ability to make all classes interesting



Number Rating	Description	Rating Percentage
1	Strongly disagree	4.10
2	Disagree	3.98
3	Neither agree not disagree	14.75
4	Agree	23.21
5	Strongly agree	53.96

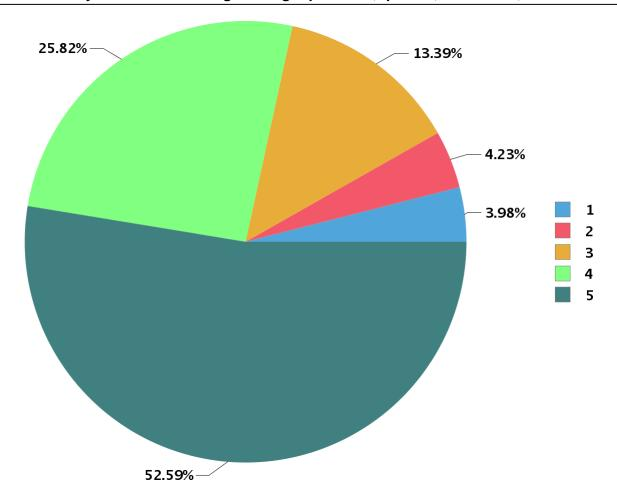
Total number of students participated :	303
---	-----

Program Type: UG

Program: Bachelor of Science

QUESTIONS AND PIE DIAGRAM ANALYSIS OF FACULTY EVALUATION FEEDBACK

4 Constantly tests our knowledge through questions, quizzes, class tests, etc



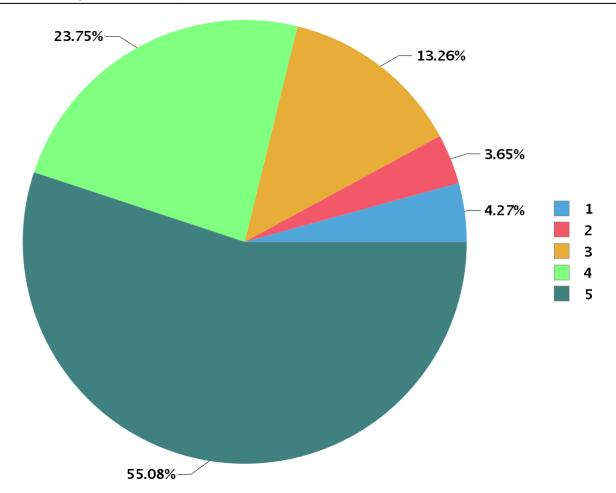
Number Rating	Description	Rating Percentage
1	Strongly disagree	3.98
2	Disagree	4.23
3	Neither agree not disagree	13.39
4	Agree	25.82
5	Strongly agree	52.59

Total number of students participated :	303
---	-----

Program: Bachelor of Science

QUESTIONS AND PIE DIAGRAM ANALYSIS OF FACULTY EVALUATION FEEDBACK

5 Encourages us to ask questions and clear our doubts in class and outside class



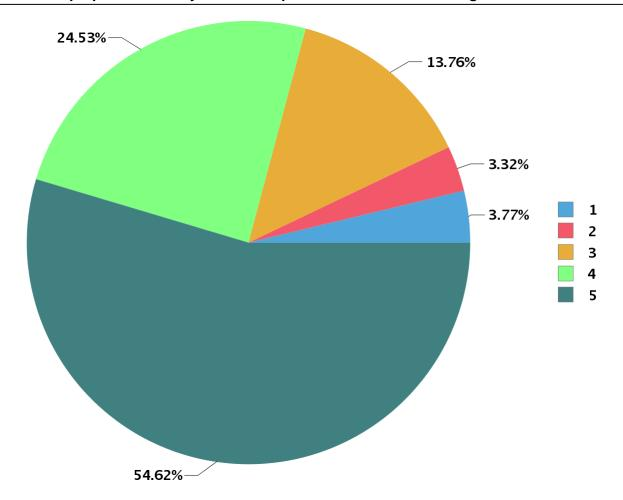
Number Rating	Description	Rating Percentage
1	Strongly disagree	4.27
2	Disagree	3.65
3	Neither agree not disagree	13.26
4	Agree	23.75
5	Strongly agree	55.08

Total number of students participated :	303
---	-----

Program : Bachelor of Science

QUESTIONS AND PIE DIAGRAM ANALYSIS OF FACULTY EVALUATION FEEDBACK

6 Is well prepared for every class and spends the full hour teaching us



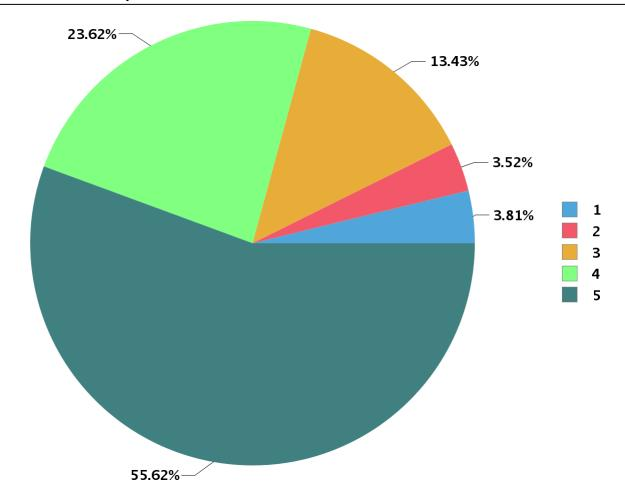
Number Rating	Description	Rating Percentage
1	Strongly disagree	3.77
2	Disagree	3.32
3	Neither agree not disagree	13.76
4	Agree	24.53
5	Strongly agree	54.62

Total number of students participated :	303
---	-----

Program : Bachelor of Science

QUESTIONS AND PIE DIAGRAM ANALYSIS OF FACULTY EVALUATION FEEDBACK

7 Covers all the portions allotted and makes us confident to face the exams



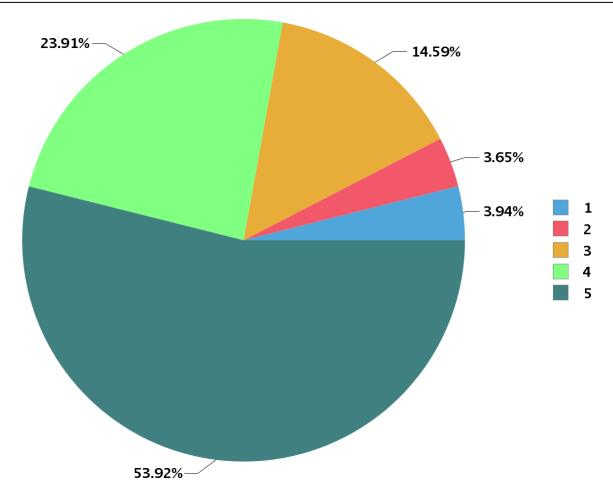
Number Rating	Description	Rating Percentage
1	Strongly disagree	3.81
2	Disagree	3.52
3	Neither agree not disagree	13.43
4	Agree	23.62
5	Strongly agree	55.62

Total number of students participated :	303
---	-----

Program: **Bachelor of Science**

QUESTIONS AND PIE DIAGRAM ANALYSIS OF FACULTY EVALUATION FEEDBACK

Evaluates our test papers and assignments very carefully and explains our marks to us 8



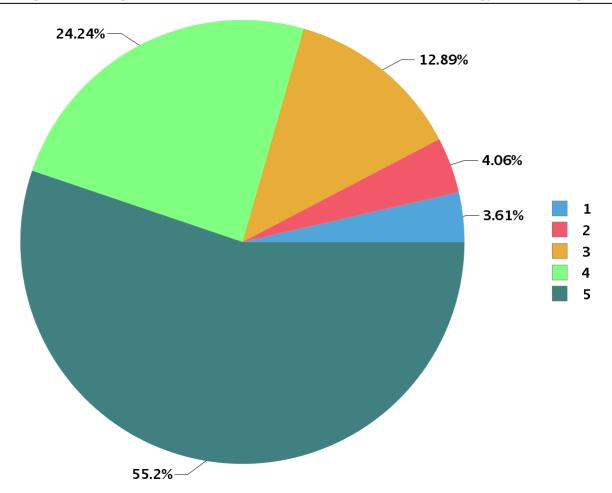
Number Rating	Description	Rating Percentage
1	Strongly disagree	3.94
2	Disagree	3.65
3	Neither agree not disagree	14.59
4	Agree	23.91
5	Strongly agree	53.92

Total number of students participated :	303
---	-----

Program: Bachelor of Science

QUESTIONS AND PIE DIAGRAM ANALYSIS OF FACULTY EVALUATION FEEDBACK

9 Is good at using modern information and communication technology for teaching



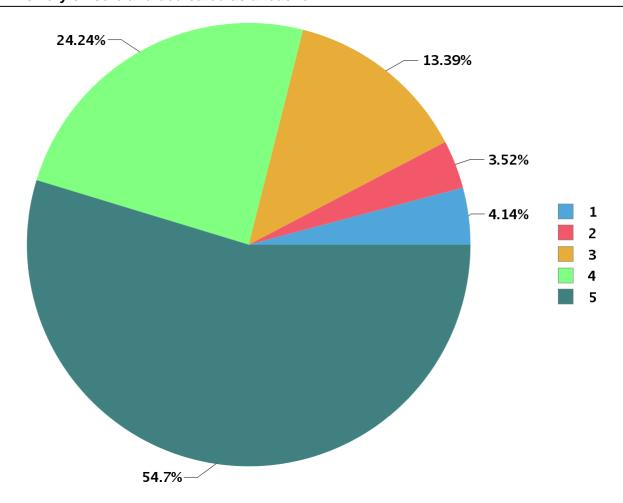
Number Rating	Description	Rating Percentage
1	Strongly disagree	3.61
2	Disagree	4.06
3	Neither agree not disagree	12.89
4	Agree	24.24
5	Strongly agree	55.20

Total number of students participated :	303
---	-----

Program : Bachelor of Science

QUESTIONS AND PIE DIAGRAM ANALYSIS OF FACULTY EVALUATION FEEDBACK

10 Is very sincere and dedicated as a teacher.



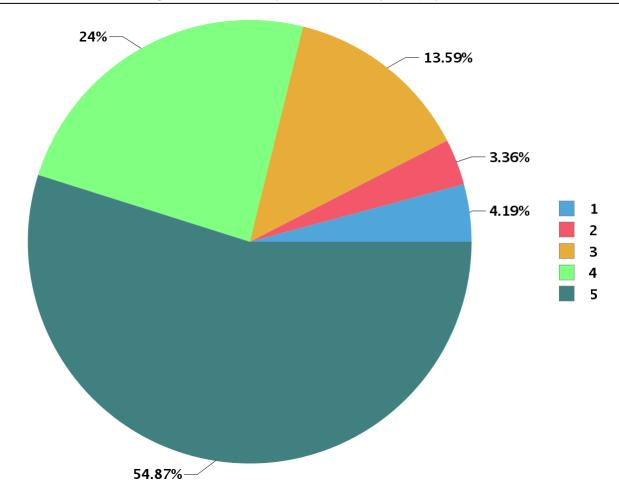
Number Rating	Description	Rating Percentage
1	Strongly disagree	4.14
2	Disagree	3.52
3	Neither agree not disagree	13.39
4	Agree	24.24
5	Strongly agree	54.70

Total number of students participated :	303
---	-----

Program: Bachelor of Science

QUESTIONS AND PIE DIAGRAM ANALYSIS OF FACULTY EVALUATION FEEDBACK

11 Controls and manages our class very well and everyone pays attention in class



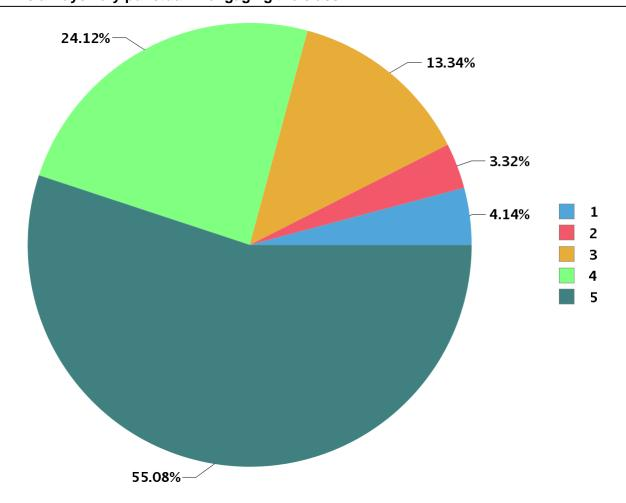
Number Rating	Description	Rating Percentage
1	Strongly disagree	4.19
2	Disagree	3.36
3	Neither agree not disagree	13.59
4	Agree	24.00
5	Strongly agree	54.87

Total number of students participated :	303
---	-----

Program : Bachelor of Science

QUESTIONS AND PIE DIAGRAM ANALYSIS OF FACULTY EVALUATION FEEDBACK

12 Is always very punctual in engaging the class



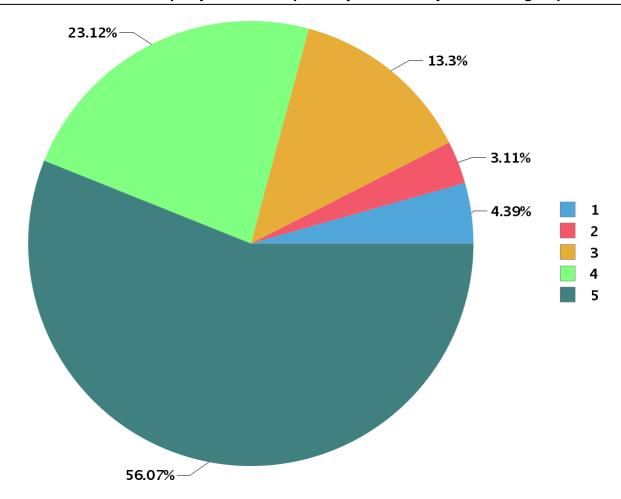
Number Rating	Description	Rating Percentage
1	Strongly disagree	4.14
2	Disagree	3.32
3	Neither agree not disagree	13.34
4	Agree	24.12
5	Strongly agree	55.08

Total number of students participated :	303
---	-----

Program: Bachelor of Science

QUESTIONS AND PIE DIAGRAM ANALYSIS OF FACULTY EVALUATION FEEDBACK

13 Treats all students equally and has no partiality towards any student or group.



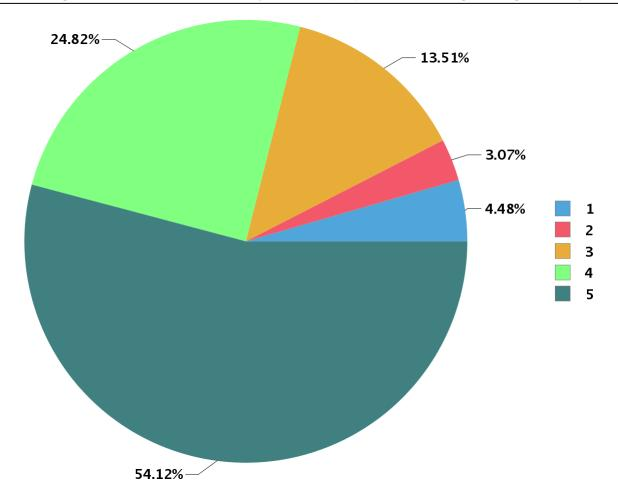
Number Rating	Description	Rating Percentage
1	Strongly disagree	4.39
2	Disagree	3.11
3	Neither agree not disagree	13.30
4	Agree	23.12
5	Strongly agree	56.07

Total number of students participated :	303
---	-----

Program : Bachelor of Science

QUESTIONS AND PIE DIAGRAM ANALYSIS OF FACULTY EVALUATION FEEDBACK

Often goes outside the textbook/ syllabus to prepare us for a higher degree or a job.



Number Rating	Description	Rating Percentage
1	Strongly disagree	4.48
2	Disagree	3.07
3	Neither agree not disagree	13.51
4	Agree	24.82
5	Strongly agree	54.12

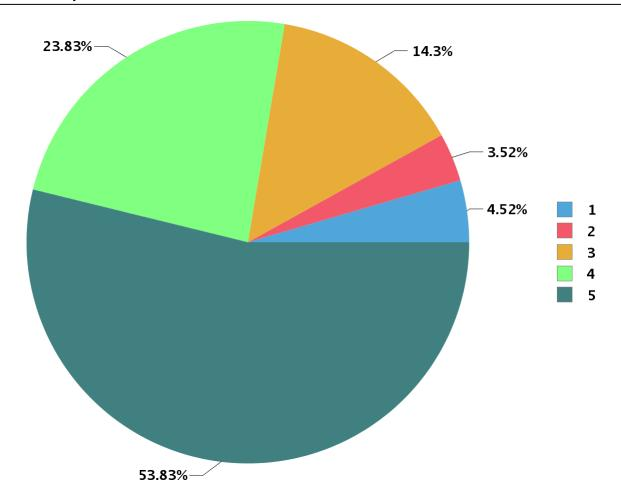
Total number of students participated :	303
---	-----

Program Type: UG

Program: Bachelor of Science

QUESTIONS AND PIE DIAGRAM ANALYSIS OF FACULTY EVALUATION FEEDBACK

Gives special care and attention to the weaker students in class.



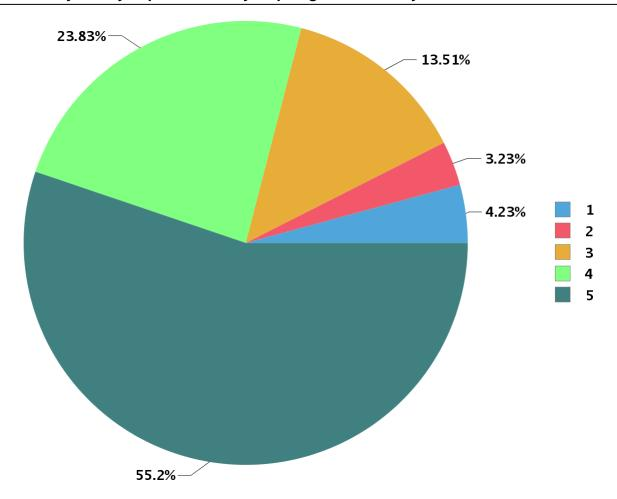
Number Rating	Description	Rating Percentage
1	Strongly disagree	4.52
2	Disagree	3.52
3	Neither agree not disagree	14.30
4	Agree	23.83
5	Strongly agree	53.83

Total number of students participated :	303
---	-----

Program: Bachelor of Science

QUESTIONS AND PIE DIAGRAM ANALYSIS OF FACULTY EVALUATION FEEDBACK

16 Is always ready to provide us any help or guidance at any time



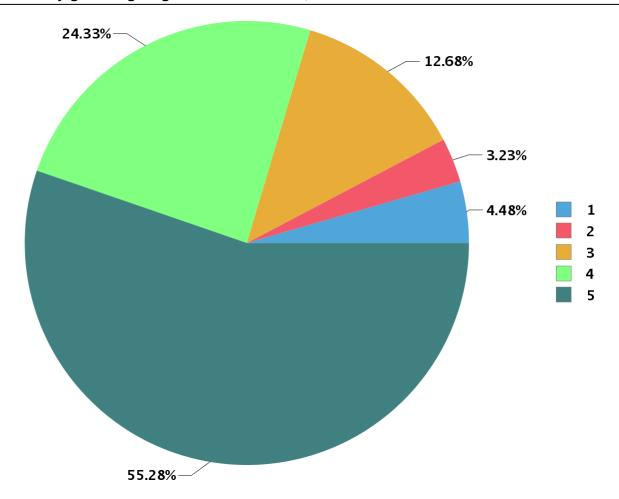
Number Rating	Description	Rating Percentage
1	Strongly disagree	4.23
2	Disagree	3.23
3	Neither agree not disagree	13.51
4	Agree	23.83
5	Strongly agree	55.20

Total number of students participated :	303
---	-----

Program: Bachelor of Science

QUESTIONS AND PIE DIAGRAM ANALYSIS OF FACULTY EVALUATION FEEDBACK

17 Is very good at giving us effective advice, both curriculur and extra-curricular



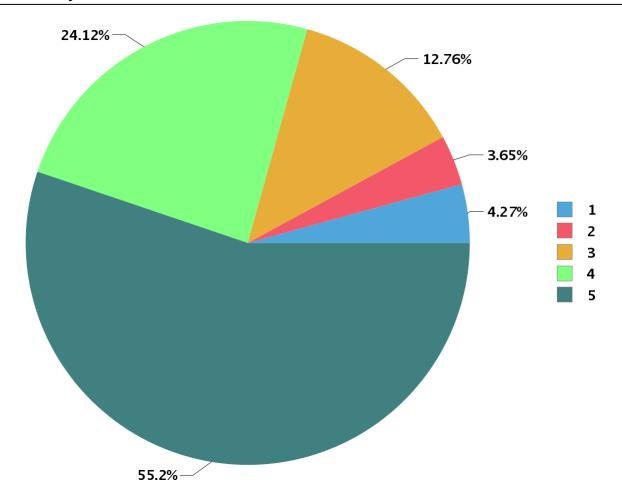
Number Rating	Description	Rating Percentage
1	Strongly disagree	4.48
2	Disagree	3.23
3	Neither agree not disagree	12.68
4	Agree	24.33
5	Strongly agree	55.28

Total number of students participated :	303
---	-----

Program: Bachelor of Science

QUESTIONS AND PIE DIAGRAM ANALYSIS OF FACULTY EVALUATION FEEDBACK

18 Is always kind and considerate towards all students



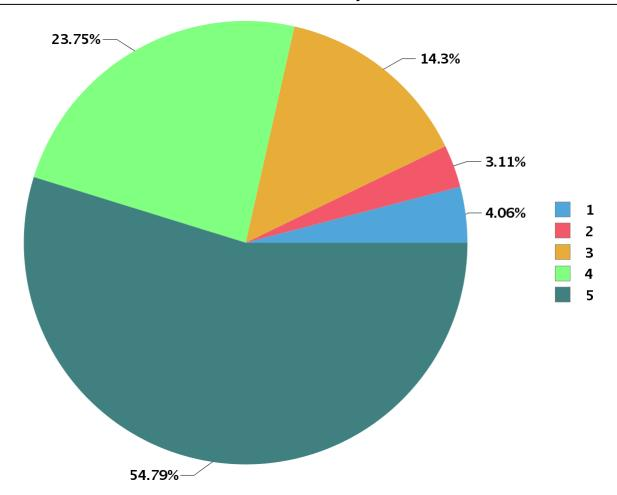
Number Rating	Description	Rating Percentage
1	Strongly disagree	4.27
2	Disagree	3.65
3	Neither agree not disagree	12.76
4	Agree	24.12
5	Strongly agree	55.20

Total number of students participated :	303
---	-----

Program: **Bachelor of Science**

QUESTIONS AND PIE DIAGRAM ANALYSIS OF FACULTY EVALUATION FEEDBACK

Often takes additional hours if s/he has taken any leave 19



Number Rating	Description	Rating Percentage
1	Strongly disagree	4.06
2	Disagree	3.11
3	Neither agree not disagree	14.30
4	Agree	23.75
5	Strongly agree	54.79

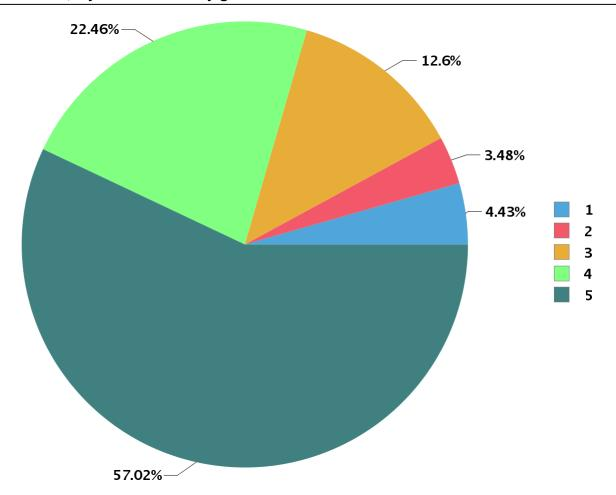
Total number of students participated :	303
---	-----

Program Type : UG

Program: Bachelor of Science

QUESTIONS AND PIE DIAGRAM ANALYSIS OF FACULTY EVALUATION FEEDBACK

Overall, my teacher is a very good teacher.



Number Rating	Description	Rating Percentage
1	Strongly disagree	4.43
2	Disagree	3.48
3	Neither agree not disagree	12.60
4	Agree	22.46
5	Strongly agree	57.02

Total number of students participated :	303
---	-----

MAR IVANIOS COLLEGE STUDENT FEEDBACK APRIL 2022

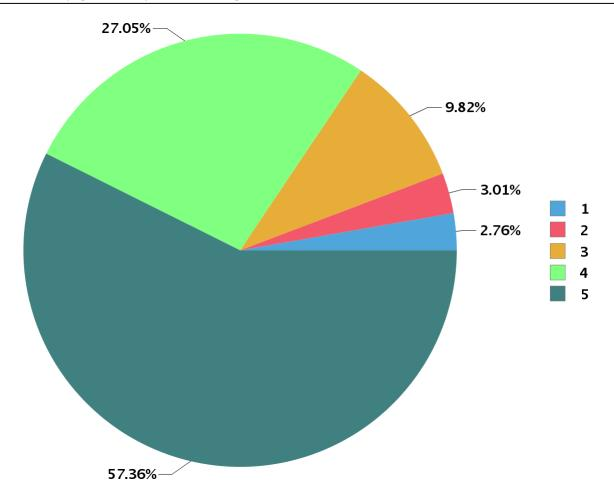
Academic Year: 2021

Semester: 6 Program Type: UG

Program : Bachelor of Commerce

QUESTIONS AND PIE DIAGRAM ANALYSIS OF FACULTY EVALUATION FEEDBACK

1 Has very good subject knowledge



Number Rating	Description	Rating Percentage
1	Strongly disagree	2.76
2	Disagree	3.01
3	Neither agree not disagree	9.82
4	Agree	27.05
5	Strongly agree	57.36

Total number of students participated :	195
---	-----

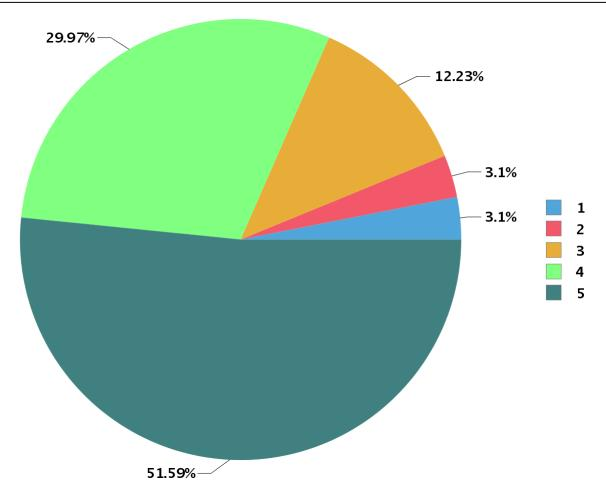
Academic Year: 2021 6 Semester: UG

Program Type:

Program: **Bachelor of Commerce**

QUESTIONS AND PIE DIAGRAM ANALYSIS OF FACULTY EVALUATION FEEDBACK

Has very good communication skills and explains everything clearly in class 2



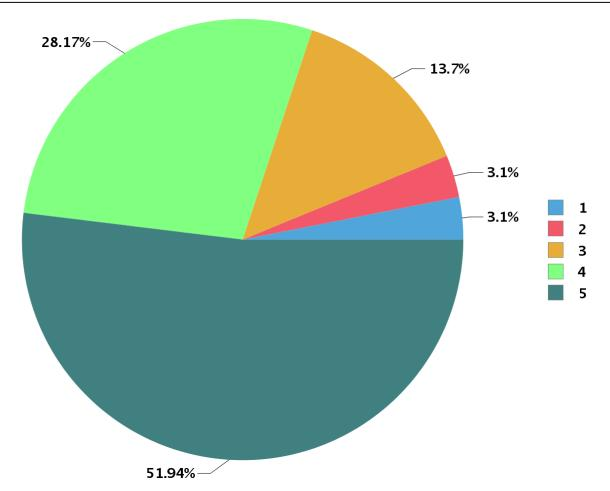
Number Rating	Description	Rating Percentage
1	Strongly disagree	3.10
2	Disagree	3.10
3	Neither agree not disagree	12.23
4	Agree	29.97
5	Strongly agree	51.59

Total number of students participated :	195
---	-----

Program : Bachelor of Commerce

QUESTIONS AND PIE DIAGRAM ANALYSIS OF FACULTY EVALUATION FEEDBACK

3 Has the ability to make all classes interesting



Number Rating	Description	Rating Percentage
1	Strongly disagree	3.10
2	Disagree	3.10
3	Neither agree not disagree	13.70
4	Agree	28.17
5	Strongly agree	51.94

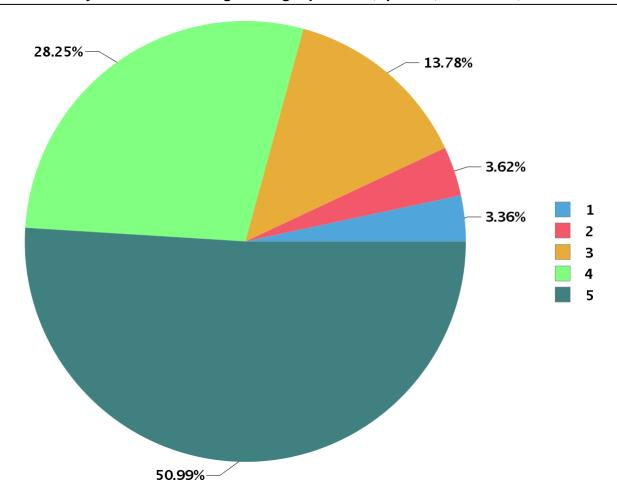
Total number of students participated :	195
---	-----

Program Type : UG

Program: Bachelor of Commerce

QUESTIONS AND PIE DIAGRAM ANALYSIS OF FACULTY EVALUATION FEEDBACK

4 Constantly tests our knowledge through questions, quizzes, class tests, etc



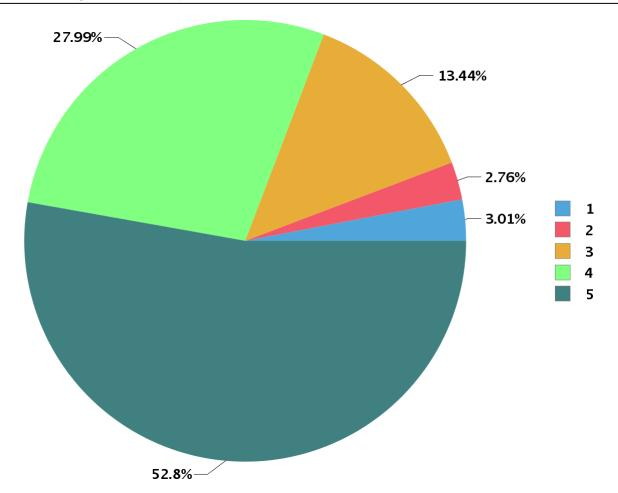
Number Rating	Description	Rating Percentage
1	Strongly disagree	3.36
2	Disagree	3.62
3	Neither agree not disagree	13.78
4	Agree	28.25
5	Strongly agree	50.99

Total number of students participated :	195
---	-----

Program: Bachelor of Commerce

QUESTIONS AND PIE DIAGRAM ANALYSIS OF FACULTY EVALUATION FEEDBACK

5 Encourages us to ask questions and clear our doubts in class and outside class



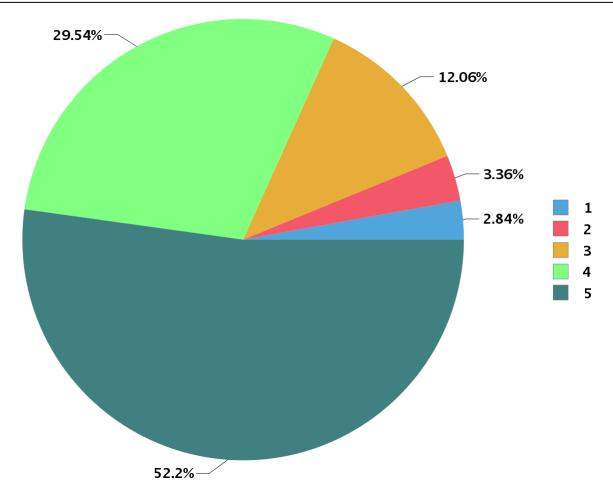
Number Rating	Description	Rating Percentage
1	Strongly disagree	3.01
2	Disagree	2.76
3	Neither agree not disagree	13.44
4	Agree	27.99
5	Strongly agree	52.80

Total number of students participated :	195
---	-----

Program : Bachelor of Commerce

QUESTIONS AND PIE DIAGRAM ANALYSIS OF FACULTY EVALUATION FEEDBACK

6 Is well prepared for every class and spends the full hour teaching us



Number Rating	Description	Rating Percentage
1	Strongly disagree	2.84
2	Disagree	3.36
3	Neither agree not disagree	12.06
4	Agree	29.54
5	Strongly agree	52.20

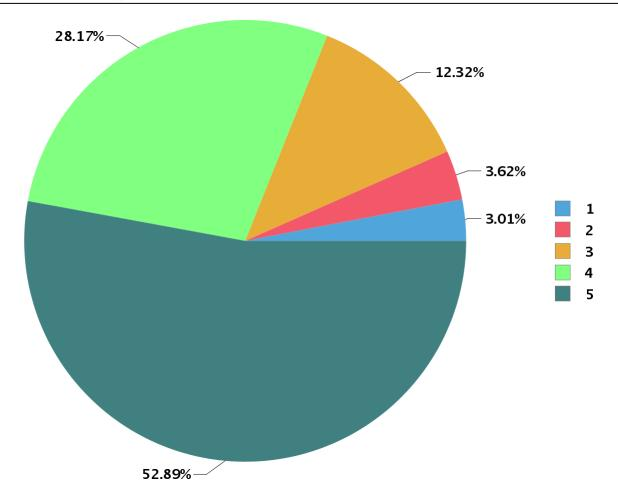
Total number of students participated :	195
---	-----

- - - -

Program : Bachelor of Commerce

QUESTIONS AND PIE DIAGRAM ANALYSIS OF FACULTY EVALUATION FEEDBACK

7 Covers all the portions allotted and makes us confident to face the exams



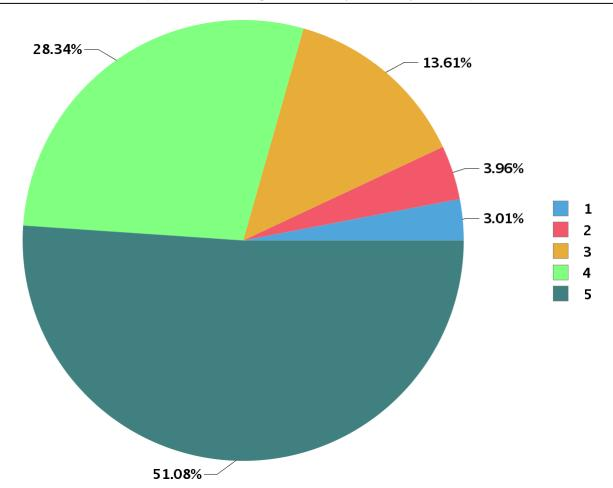
Number Rating	Description	Rating Percentage
1	Strongly disagree	3.01
2	Disagree	3.62
3	Neither agree not disagree	12.32
4	Agree	28.17
5	Strongly agree	52.89

Total number of students participated :	195
---	-----

Program : Bachelor of Commerce

QUESTIONS AND PIE DIAGRAM ANALYSIS OF FACULTY EVALUATION FEEDBACK

8 Evaluates our test papers and assignments very carefully and explains our marks to us



Number Rating	Description	Rating Percentage
1	Strongly disagree	3.01
2	Disagree	3.96
3	Neither agree not disagree	13.61
4	Agree	28.34
5	Strongly agree	51.08

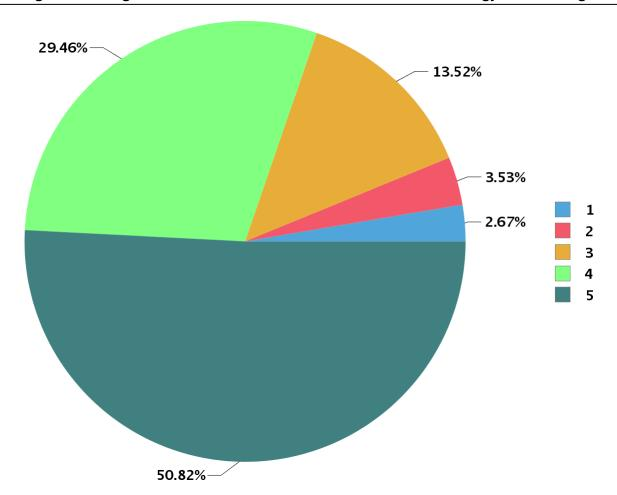
Total number of students participated :	195
---	-----

Program Type: UG

Program: Bachelor of Commerce

QUESTIONS AND PIE DIAGRAM ANALYSIS OF FACULTY EVALUATION FEEDBACK

9 Is good at using modern information and communication technology for teaching



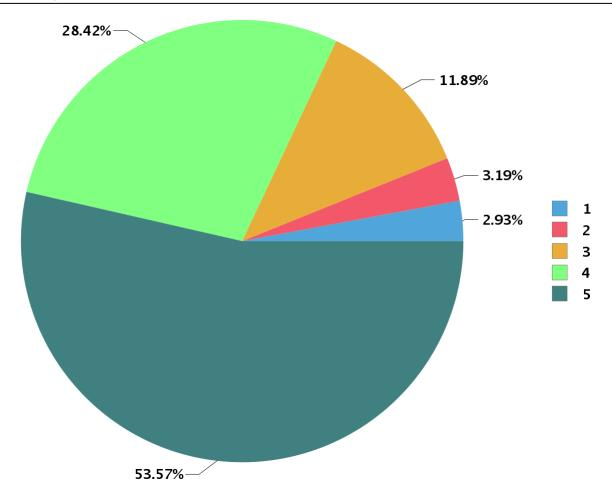
Number Rating	Description	Rating Percentage
1	Strongly disagree	2.67
2	Disagree	3.53
3	Neither agree not disagree	13.52
4	Agree	29.46
5	Strongly agree	50.82

Total number of students participated :	195
---	-----

Program: Bachelor of Commerce

QUESTIONS AND PIE DIAGRAM ANALYSIS OF FACULTY EVALUATION FEEDBACK

10 Is very sincere and dedicated as a teacher.



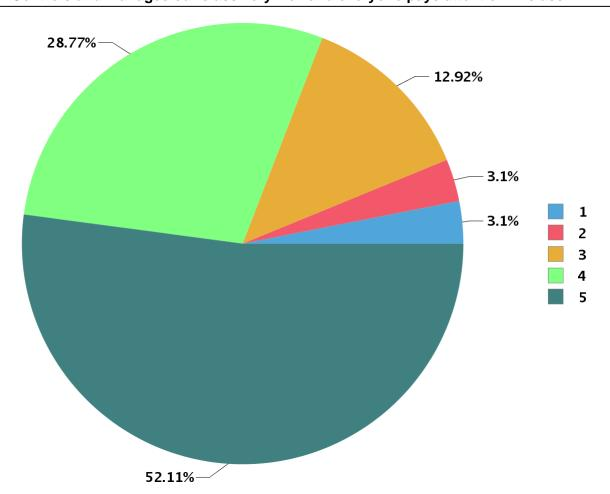
Number Rating	Description	Rating Percentage
1	Strongly disagree	2.93
2	Disagree	3.19
3	Neither agree not disagree	11.89
4	Agree	28.42
5	Strongly agree	53.57

Total number of students participated :	195
---	-----

Program: Bachelor of Commerce

QUESTIONS AND PIE DIAGRAM ANALYSIS OF FACULTY EVALUATION FEEDBACK

11 Controls and manages our class very well and everyone pays attention in class



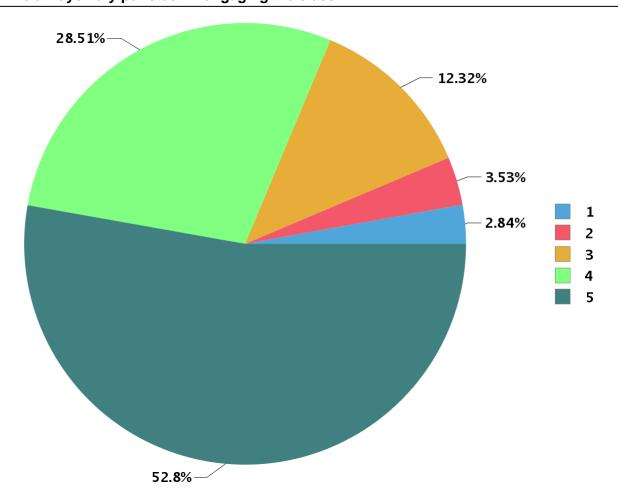
Number Rating	Description	Rating Percentage
1	Strongly disagree	3.10
2	Disagree	3.10
3	Neither agree not disagree	12.92
4	Agree	28.77
5	Strongly agree	52.11

Total number of students participated :	195
---	-----

Program : Bachelor of Commerce

QUESTIONS AND PIE DIAGRAM ANALYSIS OF FACULTY EVALUATION FEEDBACK

12 Is always very punctual in engaging the class



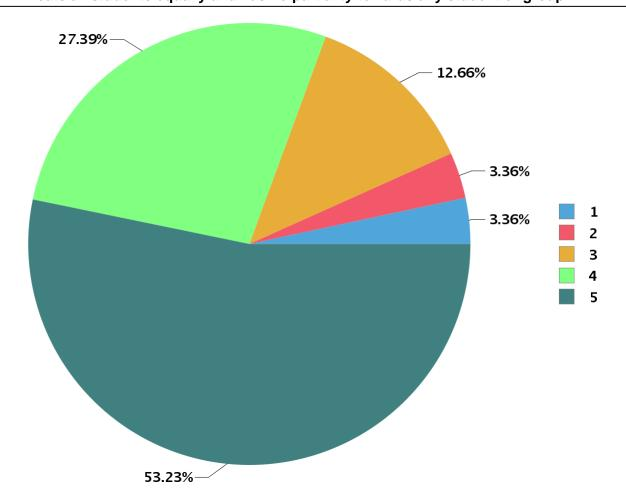
Number Rating	Description	Rating Percentage
1	Strongly disagree	2.84
2	Disagree	3.53
3	Neither agree not disagree	12.32
4	Agree	28.51
5	Strongly agree	52.80

Total number of students participated :	195
---	-----

Program : Bachelor of Commerce

QUESTIONS AND PIE DIAGRAM ANALYSIS OF FACULTY EVALUATION FEEDBACK

13 Treats all students equally and has no partiality towards any student or group.



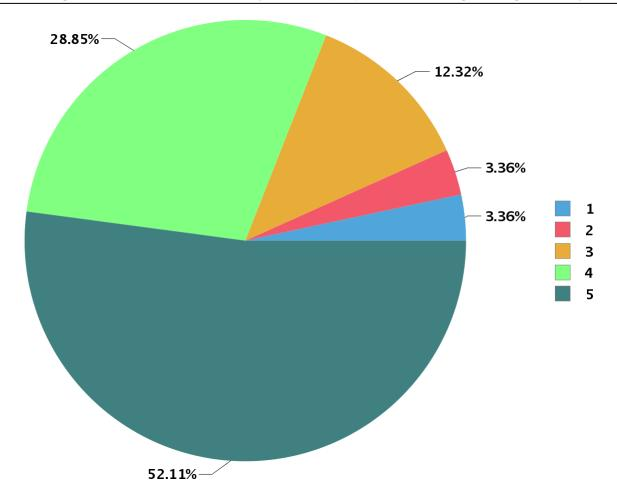
Number Rating	Description	Rating Percentage
1	Strongly disagree	3.36
2	Disagree	3.36
3	Neither agree not disagree	12.66
4	Agree	27.39
5	Strongly agree	53.23

Total number of students participated :	195
---	-----

Program: Bachelor of Commerce

QUESTIONS AND PIE DIAGRAM ANALYSIS OF FACULTY EVALUATION FEEDBACK

Often goes outside the textbook/ syllabus to prepare us for a higher degree or a job.



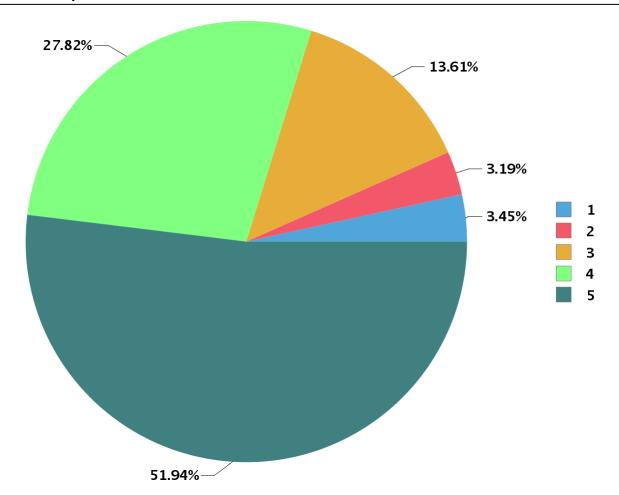
Number Rating	Description	Rating Percentage
1	Strongly disagree	3.36
2	Disagree	3.36
3	Neither agree not disagree	12.32
4	Agree	28.85
5	Strongly agree	52.11

Total number of students participated :	195
---	-----

Program: Bachelor of Commerce

QUESTIONS AND PIE DIAGRAM ANALYSIS OF FACULTY EVALUATION FEEDBACK

Gives special care and attention to the weaker students in class.



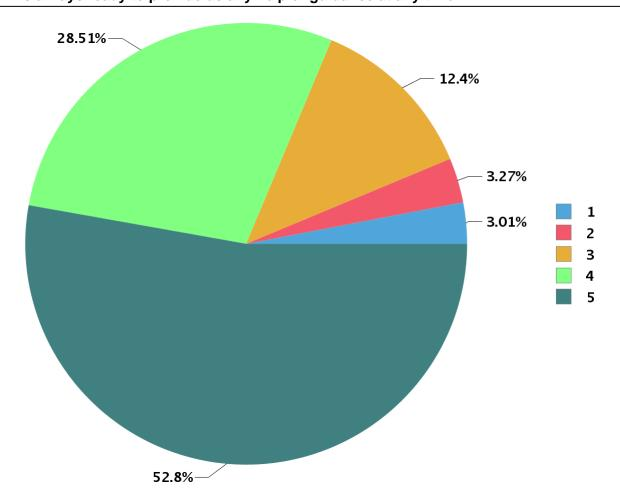
Number Rating	Description	Rating Percentage
1	Strongly disagree	3.45
2	Disagree	3.19
3	Neither agree not disagree	13.61
4	Agree	27.82
5	Strongly agree	51.94

Total number of students participated :	195
---	-----

Program : Bachelor of Commerce

QUESTIONS AND PIE DIAGRAM ANALYSIS OF FACULTY EVALUATION FEEDBACK

16 Is always ready to provide us any help or guidance at any time



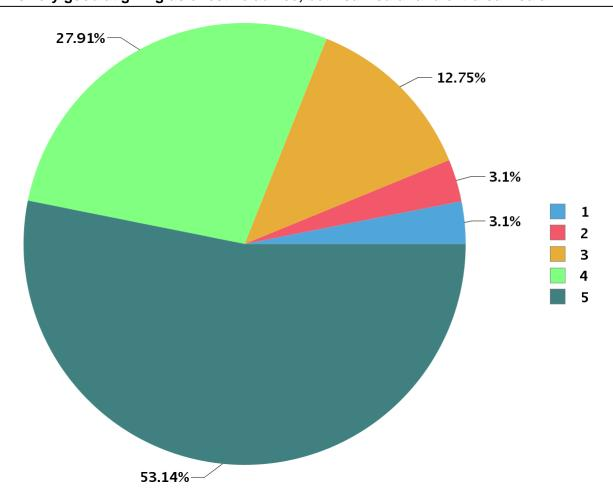
Number Rating	Description	Rating Percentage
1	Strongly disagree	3.01
2	Disagree	3.27
3	Neither agree not disagree	12.40
4	Agree	28.51
5	Strongly agree	52.80

Total number of students participated :	195
---	-----

Program: Bachelor of Commerce

QUESTIONS AND PIE DIAGRAM ANALYSIS OF FACULTY EVALUATION FEEDBACK

17 Is very good at giving us effective advice, both curriculur and extra-curricular



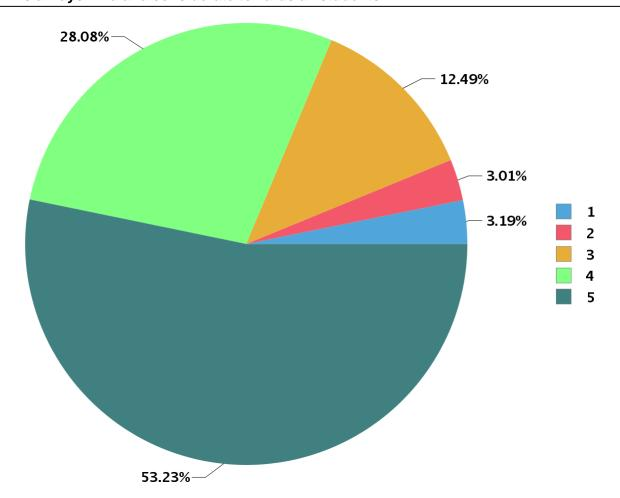
Number Rating	Description	Rating Percentage
1	Strongly disagree	3.10
2	Disagree	3.10
3	Neither agree not disagree	12.75
4	Agree	27.91
5	Strongly agree	53.14

Total number of students participated :	195
---	-----

Program : Bachelor of Commerce

QUESTIONS AND PIE DIAGRAM ANALYSIS OF FACULTY EVALUATION FEEDBACK

18 Is always kind and considerate towards all students



Number Rating	Description	Rating Percentage
1	Strongly disagree	3.19
2	Disagree	3.01
3	Neither agree not disagree	12.49
4	Agree	28.08
5	Strongly agree	53.23

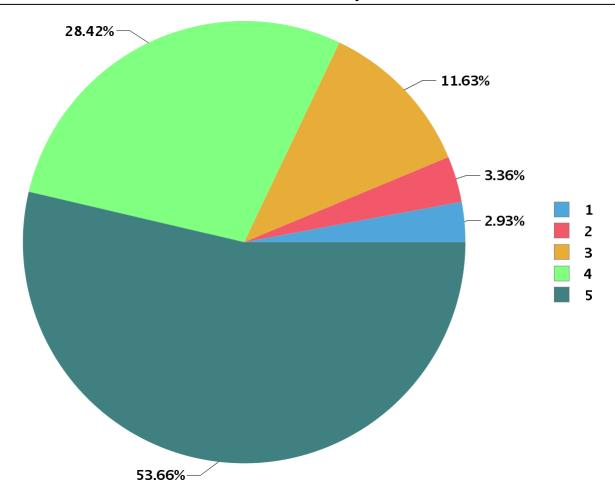
Total number of students participated :	195
---	-----

Program Type : UG

Program: Bachelor of Commerce

QUESTIONS AND PIE DIAGRAM ANALYSIS OF FACULTY EVALUATION FEEDBACK

19 Often takes additional hours if s/he has taken any leave



Number Rating	Description	Rating Percentage
1	Strongly disagree	2.93
2	Disagree	3.36
3	Neither agree not disagree	11.63
4	Agree	28.42
5	Strongly agree	53.66

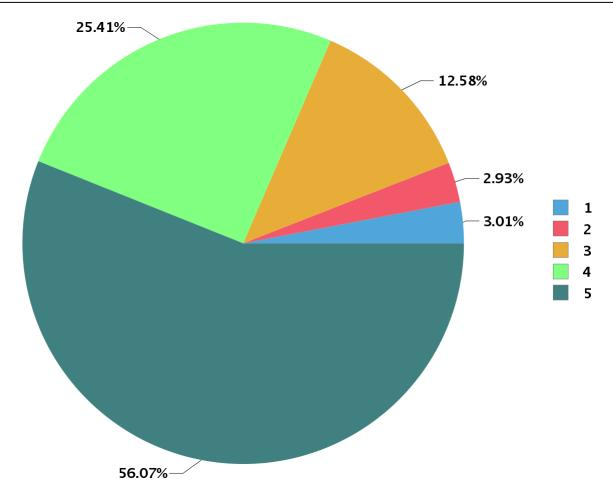
Total number of students participated :	195
---	-----

Program Type : UG

Program: Bachelor of Commerce

QUESTIONS AND PIE DIAGRAM ANALYSIS OF FACULTY EVALUATION FEEDBACK

Overall, my teacher is a very good teacher.



Number Rating	Description	Rating Percentage
1	Strongly disagree	3.01
2	Disagree	2.93
3	Neither agree not disagree	12.58
4	Agree	25.41
5	Strongly agree	56.07

Total number of students participated :	195
---	-----